# Alcohol policies and contextual factors Finland

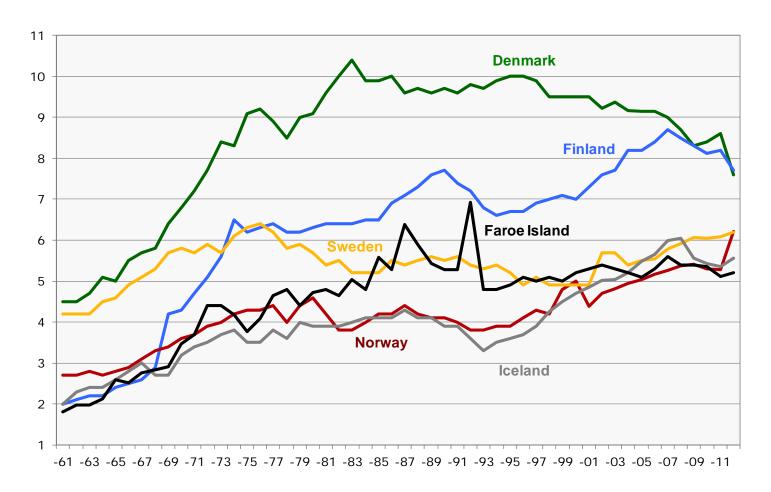
# Esa Österberg Senior Researcher, Alcohol and Drugs Unit, Department of Alcohol, Drugs and Addiction esa.osterberg@thl.fi



NATIONAL INSTITUTE FOR HEALTH AND WELFARE, FINLAND

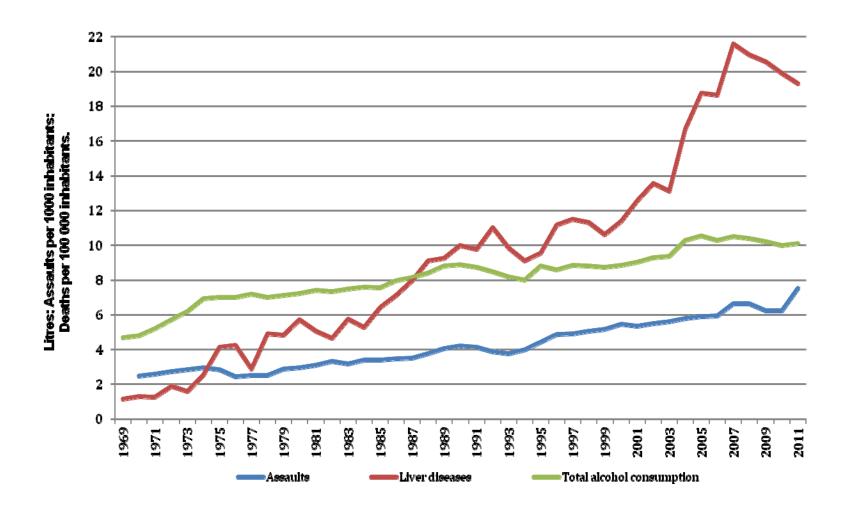


#### Recorded alcohol consumption in the Nordic countries in 1961-2012 in litres of 100 % alcohol per capita





## Assaults per 1 000 persons, deaths from liver disease per 100 000 persons and total alcohol consumption in litres of 100 per cent per capita alcohol in 1969–2011



#### Changes in alcohol control policies (1/2)

- Alcohol Act and Medium Beer Act in 1969
  - Medium beer to groceries and cafes
  - Alko stores in rural municipalities
  - Easier to get on-premise licenses
  - Lower age limits in off-premise sales
- Two alcohol price changes in 1975 (an increase with 8 per cent)
- Alcohol advertising banned in 1977

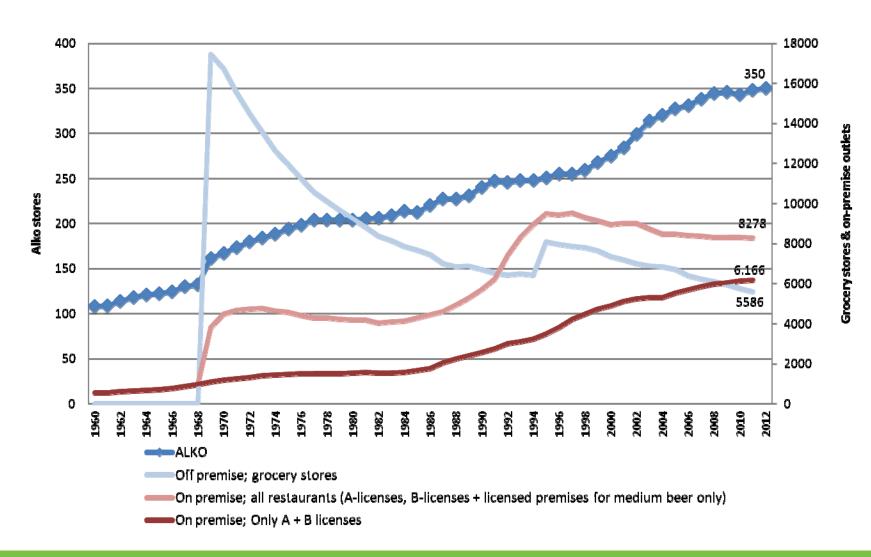


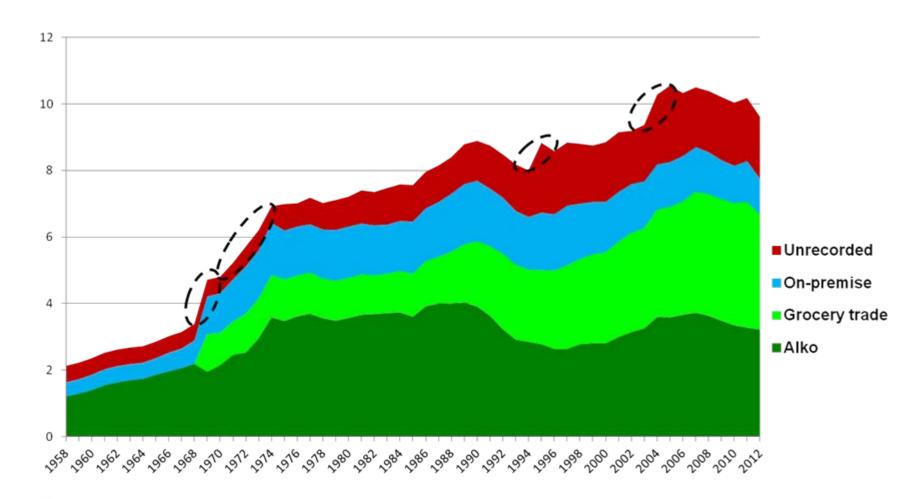
#### Changes in alcohol control policies (2/2)

- 1995 Alcohol Act
  - Abolishment of the comprehensive alcohol monopoly with off-premise monopoly remaining
  - Cider and long drinks to grocery stores
  - Medium beer, cider and long drinks to kiosks and gasoline stations
  - Advertisement of light alcoholic beverages allowed
  - Increased in travellers' import allowances
- Decrease in alcohol excise duty rates in 2004 with Estonia joining the EU and travellers' alcohol import quotas from EU abolished
  - spirits 44 %, wine 10 % and beer 32 %

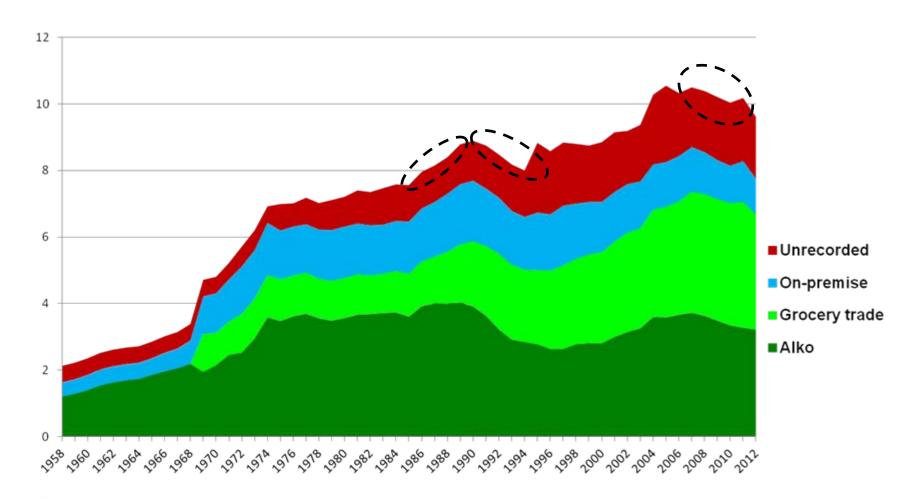


#### Distribution networks for retail sale of alcoholic beverages in Finland in 1960–2012



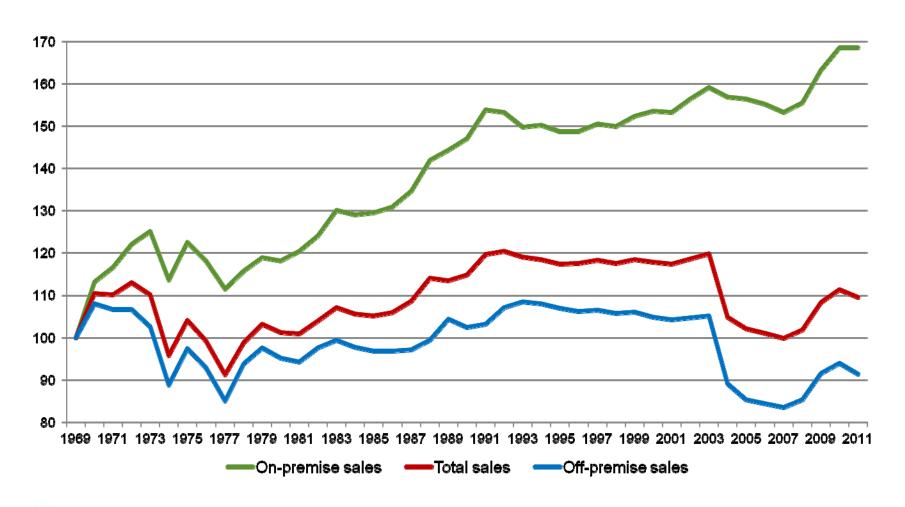








#### Real price indecies of alcoholic beverages in Finland in 1969-2011





## Affordability of alcohol: How many bottles of Koskenkorva vodka (0.5 liter) can one buy with an average industrial worker's hourly salary?

